Grade Rubric & Help: 1 2 3 4 5 6 7 8 9 10 Total: Grade: Grade: Grade by: StarMaterials.com Unauthorized reproduction is prohibited. RAE016_Atmosphere.docx 11/10/2014	
StarMaterials.com Name: 1 Earth Science 2 Late Date:// Period Room	
Read About RAE016	Directions: 1- Fill in words based on context clues. 2- Each word will be used once.
200	Word Bank atmosphere because describe enough high might not size them your
The Atmosphere Have you ever seen a picture of astronauts on the surface of the moon? Astronauts need special suits and equipment to allow to breathe and to protect them from temperature changes. We do	
need this on Earth, because we have an atmosphere. You could our atmosphere as an ocean of air surrounding our planet. Compared to the of Earth, it is a very thin layer. Our gives us air to breathe and keeps our planet warm to support life.	
If you fly in an airplane, you might feel ears pop. This is because the air pressure is much lower at altitudes. If you have ever seen a snow-capped mountain, you guess that the air is also colder at high altitudes. This is there is less air at high altitudes. If we did not have an atmosphere, our planet would be terribly cold at	
If we did not have an atmosphere, our planet would be terribly cold at night and incredibly hot during the day.	

The Leader in "AID-Lessons" with Accountability, Interaction, and easy Differentiation.

I-Cloze is a class of Interactive lessons that can be used on paper or on electronic devices. They are easily differentiated for elementary and middle school, the concepts are similar for each grade level with the elementary version being slightly shorter and with fewer answer blanks. Digital versions can be used on any device that can display an Adobe .pdf file—computer, laptop, tablet, iPad, iPod, or Chromebook.


Word selections appear as a drop down menu with instant feedback if it is the correct selection. You can use a projector for whole class presentation. The wording is adjusted for the middle school version. The elementary and middle school versions are uniquely formatted (picture placements and background color for quick identification and elementary leveled lessons end in the number 3 and middle school leveled lessons end with a 6).

The self-correcting and the non-self-correcting versions are identical - the only exception being that the score is left out. You can use the non-self-correcting version on a device without the students knowing if they have the correct answer. Handy for reviewing in a whole class environment. You can also use this version as an assessment.

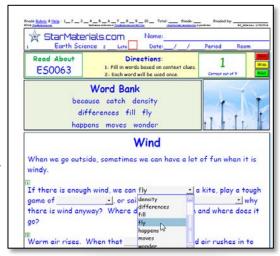
There are (6) printable or DIGITAL files for each lesson:

- > A print/non-self-correcting elementary version (NC.pdf).
- > A self-correcting Digital Version leveled for elementary (SC.pdf).
- > Answer Key for the elementary version (Ans.pdf).
- > A print/non-self-correcting middle school version (NC.pdf).
- > A self-correcting Digital Version leveled for middle school (SC.pdf).
- > Answer Key for the middle school version (Ans.pdf).

If used on a device, students can enter their name and date and either save the document and information in it or print out their completed work. They select a word from the drop down menu and are given instant feedback as the document reports the number of correct answers automatically. There is also a non-self-correcting version with this feature removed for further differentiation in your classroom or for you to print. You can also fill in some blanks to make different versions.



Use Acrobat's highlighter function to mark key words in the reading and help guild the students to word selections. The Digital versions are Adobe Acrobat .pdf files and will work on a computer, laptop, Chromebook, iPad, iPod, computer and projector or SMART® type board! Convenient "Save", "Wide" and "Print" buttons help students save documents with the data, display documents in a wide screen mode and print out completed work.





©2015 StarMaterials.com Revised 2/2/2015


The Leader in "AID-Lessons" with Accountability, Interaction, and easy Differentiation.


Click on other Helpful Products from StarMaterials






Interactive Products from StarMaterials







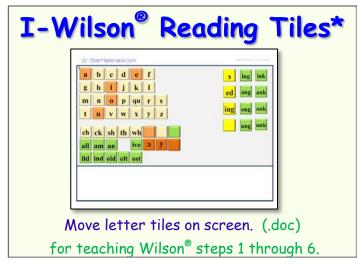


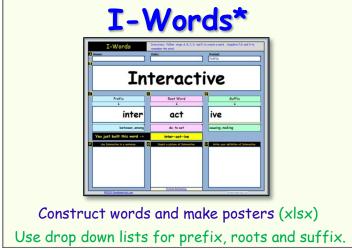
^{*}Interactive lessons for printout on Paper or use with iPad®, iPod®, Kindle®, Chromebook®, Laptop, SMART® board or other devices.

©2015 StarMaterials.com Revised 1/30/2015



The Leader in "AID-Lessons" with Accountability, Interaction, and easy Differentiation.





More to Come from StarMaterials!

Keep up to date with the latest tips and tricks using StarMaterials documents.

Click on the image and sign up.

or click on the link below:



https://groups.yahoo.com/neo/groups/StarMaterials

It's quick and easy and you can decide if you'd like a daily email or summary.

Click to follow us on -> Pinterest





No, we will not sell your information and we are too busy creating new materials to send too many emails anyway.

Thanks!

StarMaterials.com

©2015 StarMaterials.com Revised 1/30/2015

^{*}Interactive lessons for printout on Paper or use with iPad®, iPod®, Kindle®, Chromebook®, Laptop, SMART® board or other devices.