★ StarMat	3 _ 4 _ 5 _ 6 _ 7 _ 8 _ 9 _ 10 _ Total: Grade: Graded by:
Read About	Directions:
BE3016	1- Fill in words based on context clues. 2- Each word will be used once.
	Word Bank American Armstrong astronauts Earth experiments first fade fell flag humans landing moon quote rocks white wind
	The Apollo Program
"That's one small ste	p for a man. One giant leap for mankind." - Neil Armstrong
The above (1)	came from the American astronaut as he stepped on the
(2) fo	r the first time. In 1969, Neil Armstrong became the (3),

The above (1) \_\_\_\_\_\_ came from the American astronaut as he stepped on the (2) \_\_\_\_\_\_ for the first time. In 1969, Neil Armstrong became the (3) \_\_\_\_\_, man to walk on the moon. He was part of the Apollo 11 mission. Another Apollo 11 astronaut, Buzz Aldrin, helped Neil (5) \_\_\_\_\_ put an \_\_\_\_\_\_ flag on the moon. Apollo is the name of the 3 part rocket ship. There were 12 manned Apollo missions.

The Apollo program was to land (6) \_\_\_\_\_ on the moon and bring them back to (7) \_\_\_\_\_ safely. Six Apollo missions achieved this goal. These missions brought back about 400 kg. of moon (8) \_\_\_\_\_ . The astronauts performed several (9) \_\_\_\_\_ on the moon such as solar (10) \_\_\_\_\_ and soil tests. On each of the 6 moon landings, an American (11) \_\_\_\_\_ was placed. All the flags except one are still standing. Ironically, the first flag put on the moon (12) \_\_\_\_\_ over when the lunar module took off from the moon. The remaining 5 flags are now (13) \_\_\_\_\_ . The moon's lack of an atmosphere caused the flags to (14) \_\_\_\_\_ very quickly. Apollo 13 suffered a malfunction and had to return to Earth without (15) \_\_\_\_\_ on the moon. Apollo 1 had the worst accident of all. Before the rocket ever left the launch pad there was a fire inside killing all 3 (16) \_\_\_\_\_ . Apollo 17 was the last Apollo mission.

Is there a man on the moon? Not anymore, but maybe once again in the future.

The Leader in "AID-Lessons" with Accountability, Interaction, and easy Differentiation.

I-Cloze is a class of Interactive lessons that can be used on paper or on electronic devices. They are easily differentiated for elementary and middle school, the concepts are similar for each grade level with the elementary version being slightly shorter and with fewer answer blanks. Digital versions can be used on any device that can display an Adobe .pdf file—computer, laptop, tablet, iPad, iPod, or Chromebook.

Word selections appear as a drop down menu with instant feedback if it is the correct selection. You can use a projector for whole class presentation. The wording is adjusted for the middle school version. The elementary and middle school versions are uniquely formatted (picture placements and background color for quick identification and elementary leveled lessons end in the number 3 and middle school leveled lessons end with a 6).

The self-correcting and the non-self-correcting versions are identical - the only exception being that the score is left out. You can use the non-self-correcting version on a device without the students knowing if they have the correct answer. Handy for reviewing in a whole class environment. You can also use this version as an assessment.

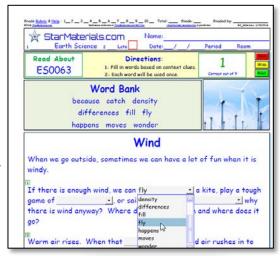
There are (6) printable or DIGITAL files for each lesson:

- > A print/non-self-correcting elementary version (NC.pdf).
- > A self-correcting Digital Version leveled for elementary (SC.pdf).
- > Answer Key for the elementary version (Ans.pdf).
- > A print/non-self-correcting middle school version (NC.pdf).
- > A self-correcting Digital Version leveled for middle school (SC.pdf).
- > Answer Key for the middle school version (Ans.pdf).

If used on a device, students can enter their name and date and either save the document and information in it or print out their completed work. They select a word from the drop down menu and are given instant feedback as the document reports the number of correct answers automatically. There is also a non-self-correcting version with this feature removed for further differentiation in your classroom or for you to print. You can also fill in some blanks to make different versions.



Use Acrobat's highlighter function to mark key words in the reading and help guild the students to word selections. The Digital versions are Adobe Acrobat .pdf files and will work on a computer, laptop, Chromebook, iPad, iPod, computer and projector or SMART® type board! Convenient "Save", "Wide" and "Print" buttons help students save documents with the data, display documents in a wide screen mode and print out completed work.





©2015 StarMaterials.com Revised 2/2/2015


The Leader in "AID-Lessons" with Accountability, Interaction, and easy Differentiation.


## Click on other Helpful Products from StarMaterials






## Interactive Products from StarMaterials







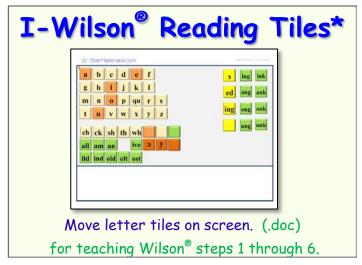


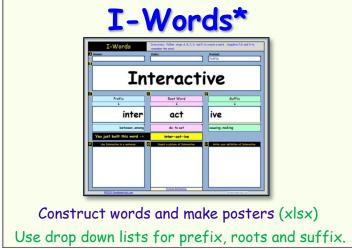
<sup>\*</sup>Interactive lessons for printout on Paper or use with iPad®, iPod®, Kindle®, Chromebook®, Laptop, SMART® board or other devices.

©2015 StarMaterials.com Revised 1/30/2015



The Leader in "AID-Lessons" with Accountability, Interaction, and easy Differentiation.





## More to Come from StarMaterials!

Keep up to date with the latest tips and tricks using StarMaterials documents.

Click on the image and sign up.

or click on the link below:



## https://groups.yahoo.com/neo/groups/StarMaterials

It's quick and easy and you can decide if you'd like a daily email or summary.

Click to follow us on -> Pinterest





No, we will not sell your information and we are too busy creating new materials to send too many emails anyway.

Thanks!

StarMaterials.com

©2015 StarMaterials.com Revised 1/30/2015

<sup>\*</sup>Interactive lessons for printout on Paper or use with iPad®, iPod®, Kindle®, Chromebook®, Laptop, SMART® board or other devices.